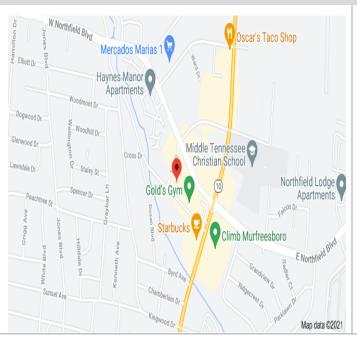


# FIRST PLACE - OFFICE SPACES FOR LEASE

# 237 Northfield Blvd. - Murfreesboro, TN



## **DETAILS:**

- Lease Rate: \$19.75 PSF Full Service (less janitorial)
- First Floor: 2,920 SF Available
- Open work area with 2 small offices, work stations & private full bath
- Close to high traffic intersection @ Memorial & Northfield Blvd
- Monument Sign Availability

### John Harney

**AFFILATE BROKER** 

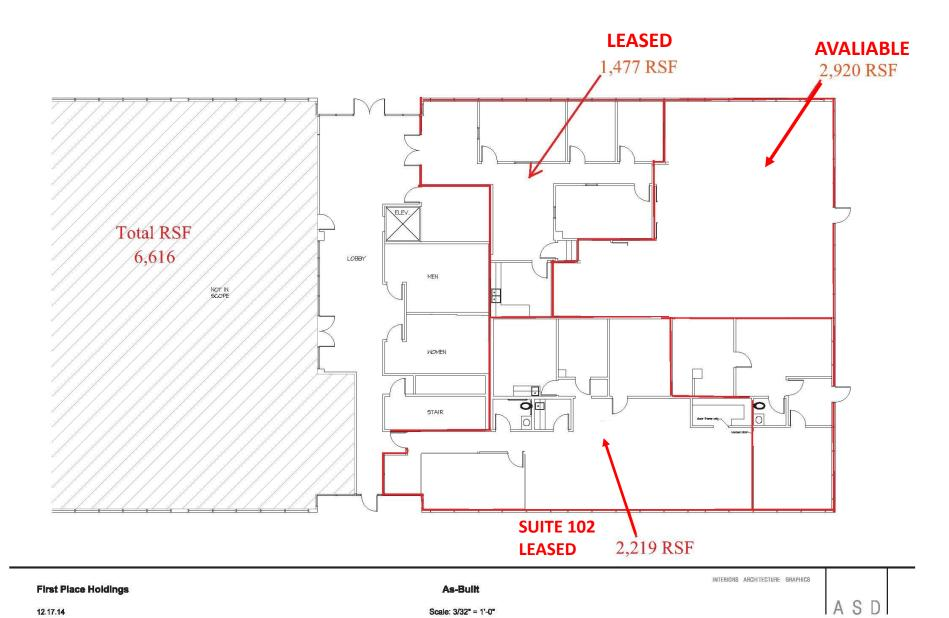
**615.542.0715** johnh@parks-group.com TNLIC# 221569



1535 W Northfield Blvd., Suite 7 Murfreesboro, TN 37129 615.896.4045

www.parks-group.com





**First Floor** 

#### **Demographic Summary Report**

#### **First Place Office Bldg**

#### 237 W Northfield Blvd, Murfreesboro, TN 37129

Building Type: Class B Office

Total Available: 0 SF Class: B % Leased: 100% RBA: 28,000 SF Rent/SF/Yr: -

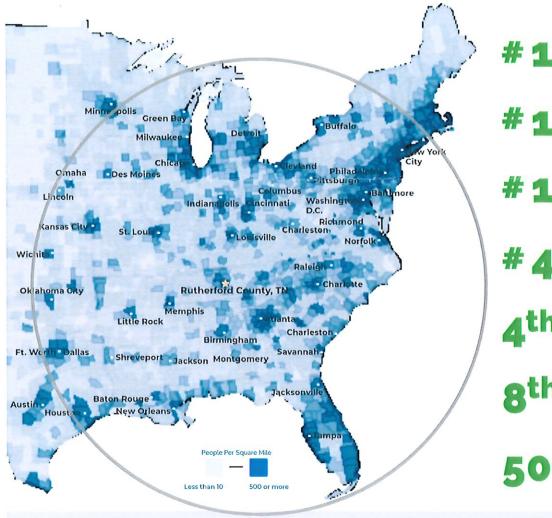
Typical Floor: 14,000 SF



Radius	1 Mile		3 Mile		5 Mile	
Population						
2026 Projection	11,484		79,122		149,382	
2021 Estimate	10,555		72,013		135,183	
2010 Census	9,516		59,388		106,031	
Growth 2021 - 2026	8.80%		9.87%		10.50%	
Growth 2010 - 2021	10.92%		21.26%		27.49%	
2021 Population by Hispanic Origin	838		5,996		10,878	
2021 Population	10,555		72,013		135,183	
White	7,909	74.93%	52,248	72.55%	99,061	73.28%
Black	1,979	18.75%	15,214	21.13%	26,062	19.28%
Am. Indian & Alaskan	68	0.64%	340	0.47%	627	0.46%
Asian	229	2.17%	2,052	2.85%	5,239	3.88%
Hawaiian & Pacific Island	7	0.07%	82	0.11%	146	0.11%
Other	362	3.43%	2,078	2.89%	4,049	3.00%
U.S. Armed Forces	0		37		215	
Households						
2026 Projection	5,013		30,794		57,399	
2021 Estimate	4,609		28,025		51,959	
2010 Census	4,157		23,167		40,876	
Growth 2021 - 2026	8.77%		9.88%		10.47%	
Growth 2010 - 2021	10.87%		20.97%		27.11%	
Owner Occupied	1,977	42.89%	13,345	47.62%		55.44%
Renter Occupied	2,632	57.11%	14,680	52.38%	23,152	44.56%
2021 Households by HH Income	4,609		28,026		51,959	
Income: <\$25,000	1,043	22.63%	5,992	21.38%	8,838	17.01%
Income: \$25,000 - \$50,000	1,186	25.73%	6,989	24.94%	12,369	23.81%
Income: \$50,000 - \$75,000	1,000	21.70%	5,249	18.73%	10,047	19.34%
Income: \$75,000 - \$100,000	330	7.16%	2,503	8.93%	6,201	11.93%
Income: \$100,000 - \$125,000	406	8.81%	2,183	7.79%	4,954	9.53%
Income: \$125,000 - \$150,000	229	4.97%	1,471	5.25%	3,312	6.37%
Income: \$150,000 - \$200,000	211	4.58%	2,242	8.00%	3,767	7.25%
Income: \$200,000+	204	4.43%	1,397	4.98%	2,471	4.76%
2021 Avg Household Income	\$70,868		\$77,366		\$80,882	
2021 Med Household Income	\$51,370		\$54,638		\$61,563	

# RUTHERFORD COUNTY, TN

RUTHERFORD CENTER



- # 1 Boomtown in America
   SmartAsset
- # 1 largest suburb of Nashville, TN
- # 1 largest university in Middle Tennessee
   Nashville Business Journal
- # 4 metro for economic strength Policom 2022
- best small city to buy a home in the U.S.
  -WalletHub 2021
- fastest growing midsize city in the U.S
  -Census 2020
- 50% with 650 mile radius

#### RUTHERFORD COUNTY INSIGHTS

- major interstates
- million residents within a 45 min drive
- million people within a 2.5 hour drive

- #1 elementary, middle and high schools in Tennessee
- minutes to Nashville Attractions
- hospital expansions since 2018 serving infants to seniors



#### LARGEST PRIVATE EMPLOYERS & EMPLOYEE COUNT

Nissan	8,000	Verizon	1,068
Amazon	2,700	General Mills	1,000
Ingram	1,918	Adient	1,000
Ascension Saint Thomas	1,741	Bridgestone	987
Asurion	1,250	Cardinal Health	816

#### 2022 RUTHERFORD COUNTY QUICK FACTS

Population 344,000

Median Age

**Median Home Price** 

\$400,000

Average HH Income

\$82,000

3 Colleges
25,000 students

**College Degrees** 

42% hold Associate or above

<sup>&#</sup>x27;Sources: 2022 GIS Mapping, Feb. 2022 TN Department of Labor

LABORFORCE DATA	County	Tennessee	United States
Labor Force	191,844	3.348,942	163,990,000
Unemployment Rate	2.7%	3.3%	3.8%
vailable Labor Pool	7,937	109.741	6,270,000

#### RECENT ANNOUNCEMENTS



Manufacturing &
Distribution Facility
Leading gutter guard company
invests \$5.4 million in new
La Vergne facility, adding 85
jobs to the community.



North American HQ & Manufacturing Facility UK-based air ventilation company establishes U.S. presence by investing \$3.6 million in new Murfreesboro testing facility.



Divisional HQ, R&D & Manufacturing Operation Hunter Fan Company relocates 100,000 sf commercial and industrial division to Smyrna, including testing facility and corporate offices.

Patrick Cammack SVP, Economic Development pcammack@rutherfordchamber.org



Chad Berringer
Director, Economic Development
cberringer@rutherfordchamber.org