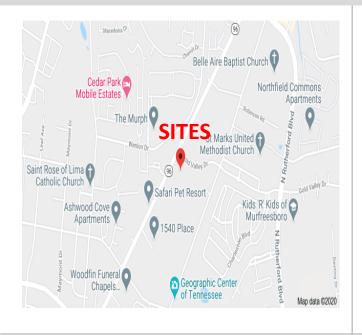


FOR SALE – Commercial Lots

Lascassas Pike & Gold Valley Dr – Murfreesboro, TN



DETAILS:

- 1 +/- Ac Corner Lot \$575,000
- Zoned Commercial Local
- All utilities
- 91 ft frontage on Lascassas Pike & 293 ft frontage on Gold Valley Drive
- 1 +/- Ac Lot \$400,000
- Zoned Residential/Potential Commercial

THE PARKS GROUP COMMERCIAL REAL ESTATE



1535 W Northfield Blvd., Suite 7 Murfreesboro, TN 37129 615.896.4045

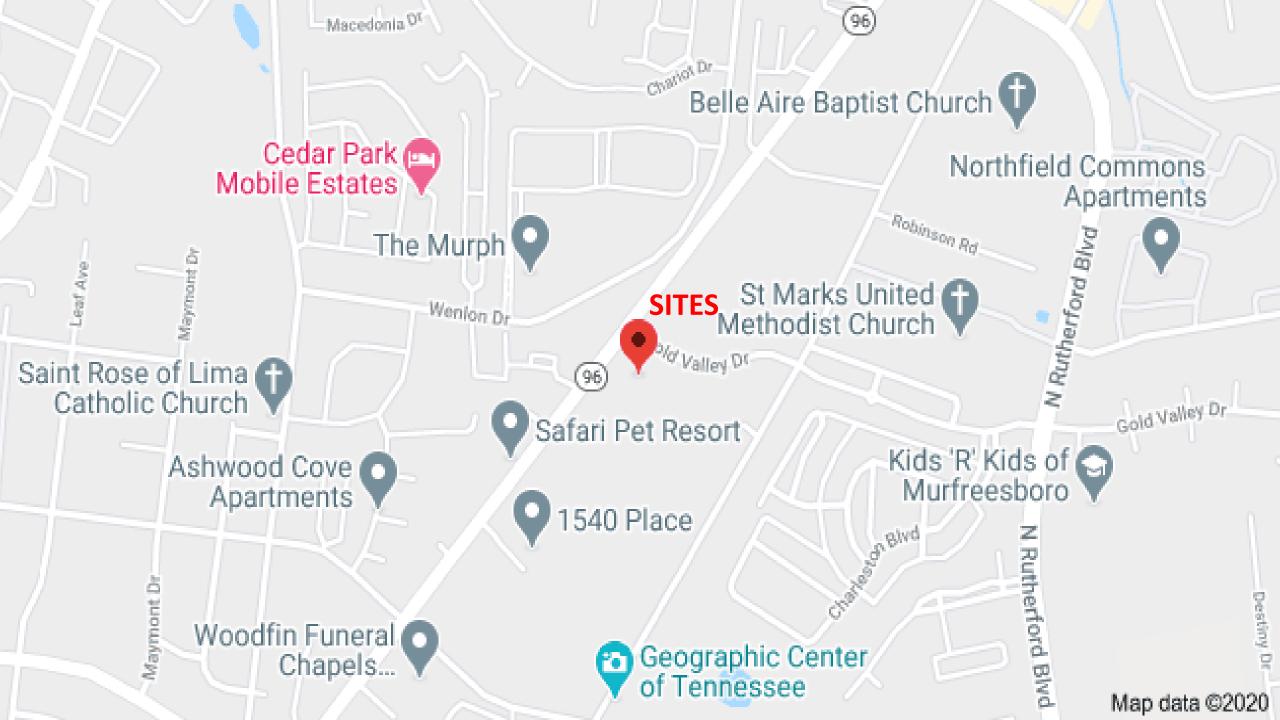
www.parks-group.com

John Harney

AFFILATE BROKER

615.542.0715 johnh@parks-group.com TNLIC# 221569

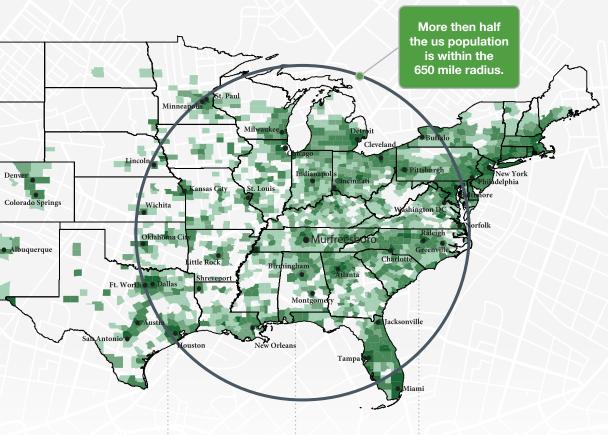




Rutherford County, TN **Community Snapshot**

rutherford

It's the people you need now. It's the people you will need tomorrow.



Average of 100

90.9

Cost of living index vs. National

Source: 3rd Quarter 2018 ACCRA Cost of Living Index

6th

Best Real Estate Market in the Nation

Source: WalletHub 2018

NISSAN

8,500 **Employees**

INGRAM

1,807 **Employees**

StateFarm

1,650 **Employees**

amazon.com

1,621 **Employees**



1,285 **Employees**

asurion 除

1,250 **Employees**

verizon[/]

1,068 **Employees**



1.028 **Employees**



1.000 **Employees**

Bridgestone

975 **Employees**



Fastest Growing Midsize City in the United States with 23 new residents per day

Source: WalletHub 2018

Largest suburb in the Nashville MSA

Quality of Life

Quick Facts

Rutherford County

2019 Population: 330,409 2024 Projection: 359,045 2010 Census: 262,604 Households: 121,021

Avg. HH Income: \$82,882.00 Med. HH Income: \$65,798.00

City of Murfreesboro

2019 Population: 142,056 2024 Projection: 153,707 2010 Census: 108,755 Households: 54,190

Avg. HH Income: \$81,115.00 Med. HH Income: \$61,705.12

Town of Smyrna

2019 Population: 51,519 2024 Projection: 56,223 2010 Census: 39,974 Households: 19,297

Avg. HH Income: \$76,969.00 Med. HH Income: \$62,608.00

City of La Vergne

2019 Population: 39,404 2024 Projection: 42,933 2010 Census: 32,588 Households: 13,007

Avg. HH Income: \$75,305.00 Med. HH Income: \$63,378.57

City of Eagleville

2019 Population: 744 2024 Projection: 811 2010 Census: 604 Households: 288

Avg. HH Income: \$75,675.00 Med. HH Income: \$57,618.53

Sources:

2019 Claritas Estimate 2010 Census Data

Laborforce Data June 2019

Top Rated Schools

- 5th Best High School in the US (Central Magnet School)
- 95% Graduation Rate
- 15 CTE Career Clusters
 - STEM
 - IT
 - Business
 - Advanced Manufacturing
- 24,813: Enrollment Between MTSU, Motlow State Community College, and TN College of Applied Technology



Low Cost of Living

No State or Local Tax on Wages, Salaries, or Estates





9.1% Lower Cost of Living than US Average

2018 Average Home Sale: \$276,000 (\$131/sq ft)



Healthcare Hub



2 Full-Service Hospitals



New Children's Hospital



Pediatric ER

Proximity to Nashville

- · 3 Professional Sports Teams
- Live Music at the Ryman Auditorium, Grand Ole Opry, and Bluebird Cafe



Recent Additions







207 New HQ Jobs \$10.3 Million Investment

95 New Jobs \$21.3 Million Investment 50 New Tech Jobs Relocation from Atlanta

Labor Force At-A-Glance

	Tennessee	Nashville MSA	County
Labor Force	3,391,624	1,044,120	185,555
Unemployment Rate	4.0%	3.2%	3.2%
Available Labor Pool	136,545	32,940	5,936