# FOR SALE: 100% INCOME-PRODUCING PROPERTY



# **Northfield Court Shopping Center**

1691 Memorial Blvd. - Murfreesboro, TN

## **Demographics:**

	1 Mile	3 Miles	5 Miles
Population	10,661	73,481	133,044
Median Household Income	\$46,075	\$50,054	\$58,012

## **DETAILS:**

- REDUCED PRICE: \$6,550,000
- Cap Rate of 9.75%
- 51,328 SF on 4.18 Acres
- Major Tenants: Gold's Gym & Georgia Career Institute
- Great location on North Murfreesboro/ Memorial Blvd corridor
- 100% Leased
- Daily Traffic Count: Approx. 33,043
- Recent New Roof & Renovated Parking Lot

John Harney
AFFILATE BROKER

**615.542.0715**johnh@parks-group.com
TNLIC# 221569

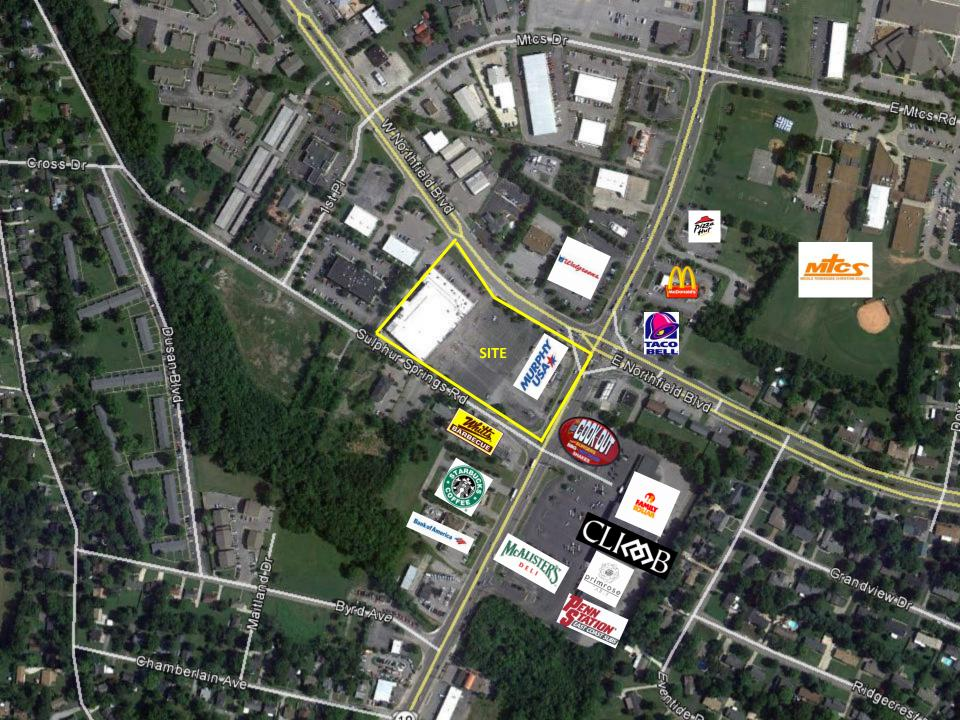


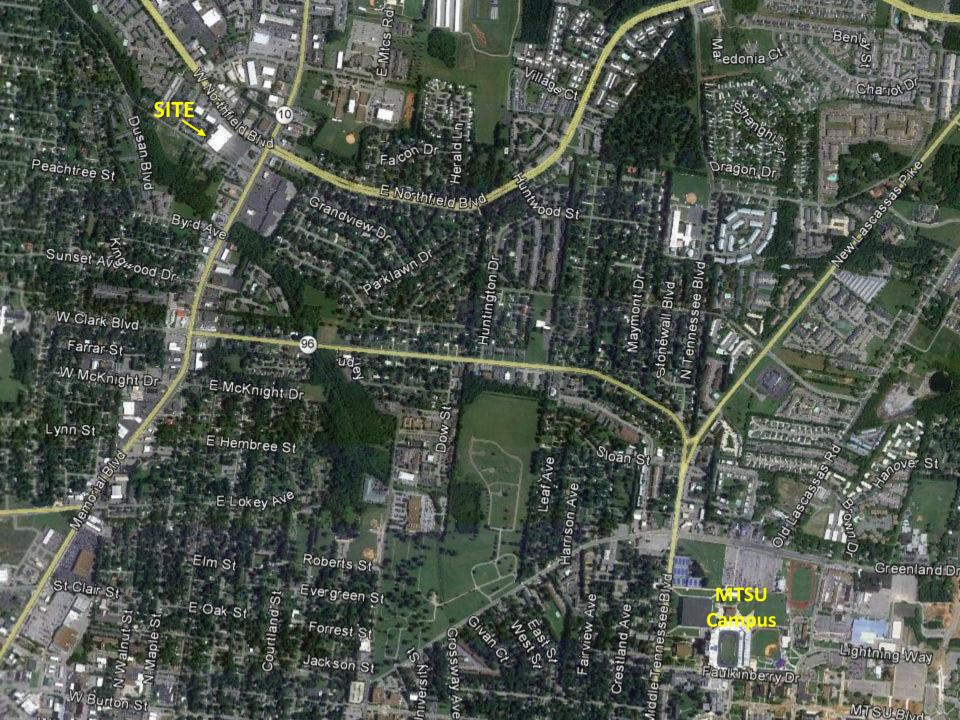




1535 W Northfield Blvd., Suite 7 Murfreesboro, TN 37129 615.896.4045

www.parks-group.com

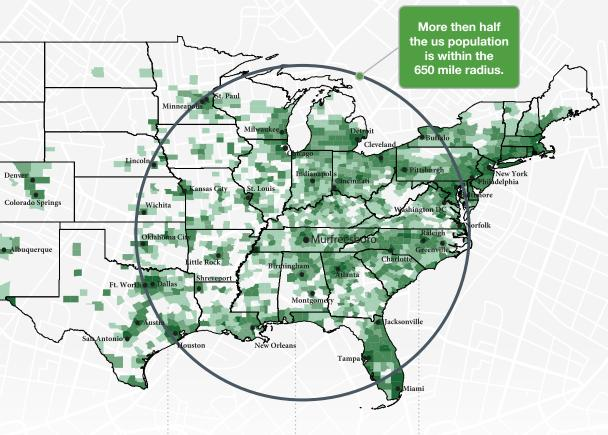




# Rutherford County, TN **Community Snapshot**

# rutherford

It's the people you need now. It's the people you will need tomorrow.



Average of 100

90.9

**Cost of living** index vs. National

Source: 3rd Quarter 2018 ACCRA Cost of Living Index

6th

**Best Real Estate** Market in the Nation

Source: WalletHub 2018

#### NISSAN

8,500 **Employees** 

#### **INGRAM**

1,807 **Employees** 

## **StateFarm**

1,650 **Employees** 

## amazon.com

1,621 **Employees** 



1,285 **Employees** 

## asurion 除

1,250 **Employees** 

## verizon<sup>/</sup>

1,068 **Employees** 



1.028 **Employees** 



1.000 **Employees** 

## **Bridgestone**

975 **Employees** 



**Fastest Growing** Midsize City in the United States with 23 new residents per day

Source: WalletHub 2018

Largest suburb in the Nashville MSA

## **Quality of Life**

#### **Quick Facts**

#### **Rutherford County**

2019 Population: 330,409 2024 Projection: 359,045 2010 Census: 262,604 Households: 121,021

Avg. HH Income: \$82,882.00 Med. HH Income: \$65,798.00

#### City of Murfreesboro

2019 Population: 142,056 2024 Projection: 153,707 2010 Census: 108,755 Households: 54,190

Avg. HH Income: \$81,115.00 Med. HH Income: \$61,705.12

#### Town of Smyrna

2019 Population: 51,519 2024 Projection: 56,223 2010 Census: 39,974 Households: 19,297

Avg. HH Income: \$76,969.00 Med. HH Income: \$62,608.00

#### City of La Vergne

2019 Population: 39,404 2024 Projection: 42,933 2010 Census: 32,588 Households: 13,007

Avg. HH Income: \$75,305.00 Med. HH Income: \$63,378.57

#### City of Eagleville

2019 Population: 744 2024 Projection: 811 2010 Census: 604 Households: 288

Avg. HH Income: \$75,675.00 Med. HH Income: \$57,618.53

Sources:

2019 Claritas Estimate 2010 Census Data

Laborforce Data June 2019

#### **Top Rated Schools**

- 5th Best High School in the US (Central Magnet School)
- 95% Graduation Rate
- 15 CTE Career Clusters
  - STEM
  - IT
  - Business
  - Advanced Manufacturing
- 24,813: Enrollment Between MTSU, Motlow State Community College, and TN College of Applied Technology



#### **Low Cost of Living**

No State or Local Tax on Wages, Salaries, or Estates





9.1% Lower Cost of Living than US Average

2018 Average Home Sale: \$276,000 (\$131/sq ft)



#### **Healthcare Hub**



2 Full-Service Hospitals



New Children's Hospital



Pediatric ER

## Proximity to Nashville

- 3 Professional Sports Teams
- Live Music at the Ryman Auditorium, Grand Ole Opry, and Bluebird Cafe



## **Recent Additions**







207 New HQ Jobs \$10.3 Million Investment

95 New Jobs \$21.3 Million Investment 50 New Tech Jobs Relocation from Atlanta

#### **Labor Force At-A-Glance**

	Tennessee	Nashville MSA	County
Labor Force	3,391,624	1,044,120	185,555
Unemployment Rate	4.0%	3.2%	3.2%
Available Labor Pool	136,545	32,940	5,936