1,500 SF - 15,000 SF Lease Space

RETAIL/OFFICE SPACE FOR LEASE

2886 South Church St. – Murfreesboro, TN



NEW DEN N

DETAILS:

- \$18 to \$20 PSF NNN Lease Rates
- Front building 1,400 SF & 1,966 SF
- Rear building has 1,500 to 15,000 SF available lease space
- See chart for available spaces
- Projected NNN expenses \$4.75 PSF
- Daily Traffic Count: Apprx. 35,000+/-

John Harney

AFFILATE BROKER

615.542.0715

johnh@parks-group.com TNLIC# 221569 COMMERCIAL REAL ESTATE 1535 W Northfield Blvd., Suite 7 Murfreesboro, TN 37129 615.896.4045

THE PARKS GROUP

www.parks-group.com





















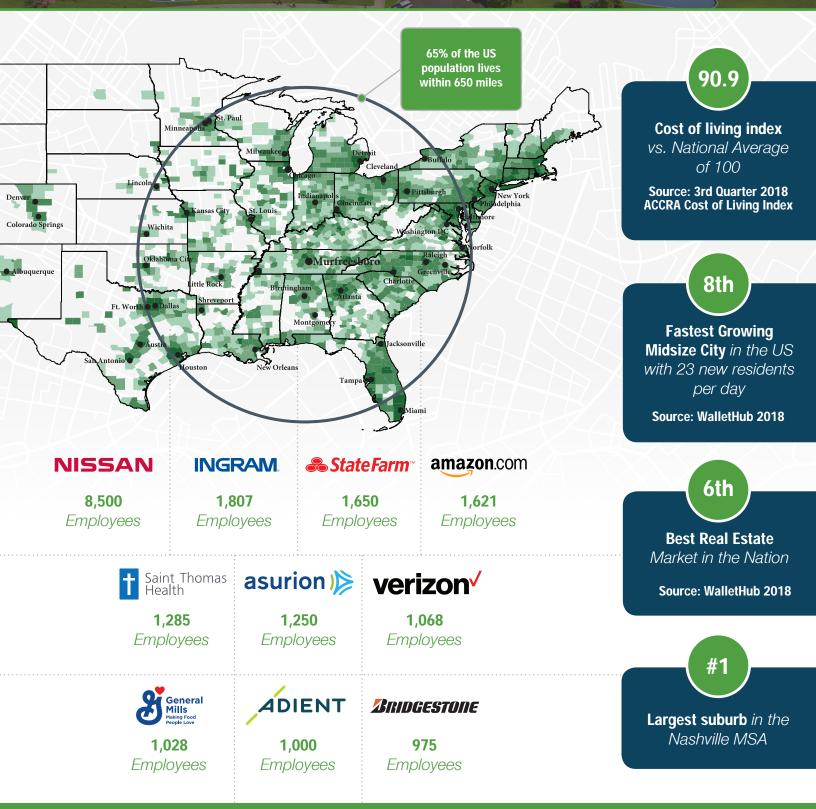


Rutherford County, TN Community Snapshot

rutherford works

It's All Here!

Location. Demographics. Workforce. Education. Quality of Life.





Quality of Life



Rutherford County

2019 Population: 330,409 2024 Projection: 359,045 2010 Census: 262,604 Households: 121,021 Avg. HH Income: \$82,882.00 Med. HH Income: \$65,798.00

City of Murfreesboro

2019 Population: 142,056 2024 Projection: 153,707 2010 Census: 108,755 Households: 54,190 Avg. HH Income: \$81,115.00 Med. HH Income: \$61,705.12

Town of Smyrna

2019 Population: 51,519 2024 Projection: 56,223 2010 Census: 39,974 Households: 19,297 Avg. HH Income: \$76,969.00 Med. HH Income: \$62,608.00

City of La Vergne

2019 Population: 39,404 2024 Projection: 42,933 2010 Census: 32,588 Households: 13,007 Avg. HH Income: \$75,305.00 Med. HH Income: \$63,378.57

City of Eagleville

2019 Population: 744 2024 Projection: 811 2010 Census: 604 Households: 288 Avg. HH Income: \$75,675.00 Med. HH Income: \$57,618.53

Sources: 2019 Claritas Estimate 2010 Census Data TN.Gov (LAUS)



Labor Force At-A-Glance

	Tennessee	Nashville MSA	County
Labor Force	3,363,300	1,084,040	183,730
Unemployment Rate	3.1%	2.4%	2.4%
Available Labor Pool	102,700	26,140	4,380

(615) 893-6565 www.rutherfordworks.com Rutherford County Chamber of Commerce Erin Hutchens Director, Economic Development ehutchens@rutherfordchamber.org